



ASSESSMENT REPORT 2016

ASN Bank



SHARING THIS REPORT

The PRI will not publish the assessment reports in 2016 however signatories can publish or share this report. Should they choose to share/publish, they must:

- Refer to the PRI assessment methodology;
- Refer to their full Assessment Report if only a section is published;
- Refer to their Transparency Report; and
- Take every care not to represent scores out of context.

PRI DISCLAIMER

This document is based on information reported directly by signatories. Moreover, the underlying information has not been audited by the PRI or any other party acting on its behalf. While every effort has been made to produce a fair representation of performance, no representations or warranties are made as to the accuracy of the information presented, and no responsibility or liability can be accepted for damage caused by use of or reliance on the information contained within this report.

INTRODUCTION

Thank you for participating in the annual PRI Reporting and Assessment process.

The Assessment report is designed to provide feedback to signatories to support ongoing learning and development.

A brief description of the information presented in each section of this report and how it should be interpreted is provided below. Further information about the high-level assessment methodology can be found here and a companion document explaining the assessment of each indicator can be found here.

ORGANISATIONAL OVERVIEW

This section provides an overview of the main characteristics of your organisation. This information determined which modules and indicators you reported on and determines your peer groups.

SUMMARY SCORECARD

This section provides an overview of your aggregate score for each module and the median score. These bands range from 'A+' (top band) to 'E' (lowest band).

ASSESSMENT BY MODULE

For each module you reported on, you will see a section that shows your:

- Indicator scorecard
- Section scores
- Comparison to peer groups

INDICATOR SCORECARD AND MODULE SCORES

Your indicator scorecard summarises the scores you achieved for each core and additional assessed indicator within each module.

These will range from to to to take. It also provides basic information about the performance of your organisation compared with other signatories that responded to that indicator. The number of stars determines your overall module score. Please refer to the assessment methodology summary for additional information about how these scores are calculated.

SECTION SCORES

Each module is divided into several sections. The total number of stars you can achieve in each section are added together and presented in a spider chart.

PEER COMPARISON

Your total aggregated performance band for each module will be compared against your peer groups in a series of distribution charts.

CONFIDENTIALITY

The results of signatory's assessments can be shared and published externally if the signatory wishes to do so. PRI will not publish the assessment reports in 2016. Please see a full explanation on Page 2 of this report.

For more information, please contact the PRI's Reporting and Assessment Team on reporting@unpri.org or +44 (0) 20 3714 3185

SUMMARY

ORGANISATIONAL OVERVIEW

This section provides an overview of your organisation. These characteristics are used to define your peer groups.

MAIN CHARACTERISTICS			
Name	ASN Bank		
Signatory Category	Investment Manager		
Signatory Type	Fund Management - Majority		
Size	US\$ 1 - 4.99 billion AUM		
Main Asset Class	>50% Listed Equity Externally Managed		
Signed PRI Initiative	2010		
Region	Europe		
Country	Netherlands		
Disclosure of Voluntary Indicators	13% from 30 Voluntary indicators		

YOUR ORGANISATION'S ASSETS UNDER MANAGEMENT (AUM)†					
ASSET CLASS	INTERNALLY MANAGED (%)	EXTERNALLY MANAGED (%)			
Listed equity	0	>50%			
Fixed income	0	10-50%			
Private equity	0	<10%			
Property	0	0			
Infrastructure	0	0			
Commodities	0	0			
Hedge funds	0	0			
Forestry	0	0			
Farmland	0	0			
Inclusive finance	0	10-50%			
Cash	0	<10%			
Other 1	0	0			
Other 2	0	0			

[†]Asset classes were aggregated to four ranges: 0%; <10%; 10-50% and >50%

Summary Scorecard

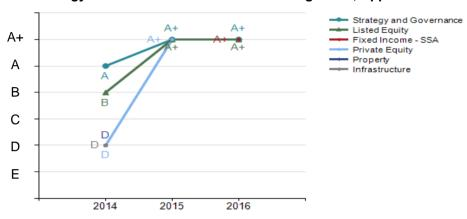
	AUM	Module name	Your score	Your Median Score Score	
		01. Strategy & Governance	A+	В	
oring	>50%	02. Listed Equity	A +	В	
* Monito	10-50%	03. Fixed Income – SSA	A+	D	
Indirect – Manager Selection, Appointment & Monitoring	0	04. Fixed Income – Corporate Financial	Not applicable		
h, Appoi	0	05. Fixed Income – Corporate Non-Financial	Not applicable		
Selection	0	06. Fixed Income – Securitised	Not applicable		
anager S	<10%	07. Private Equity	Not reported		
rect – Ma	0	08. Property	Not applicable		
Indii	0	09. Infrastructure	Not applicable		

	AUM	Module name	Your score	Your Score	Median Score		
	0	10. Listed Equity – Incorporation	Not applicable				
	>50%	11. Listed Equity – Active Ownership	A B				
dules	0	12. Fixed Income – SSA	N	ot applicable			
Direct & Active Ownership Modules	0	13. Fixed Income – Corporate Financial	Not applicable				
e Owne	0	14. Fixed Income – Corporate Non-Financial	Not applicable				
& Activ	0	15. Fixed Income – Securitised	Not applicable				
Direct	0	16. Private Equity	Ν	Not applicable)		
	0	17. Property	Not applicable				
	0	18. Infrastructure	Not applicable				

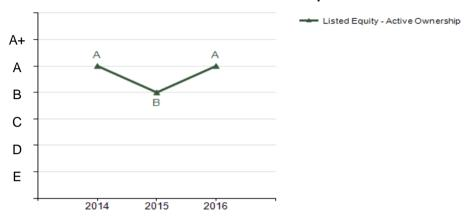
Your company year-on-year performance

See how your module scores have performed across years

"Strategy & Governance" & "Indirect - Manager Sel., App. & Mon." modules



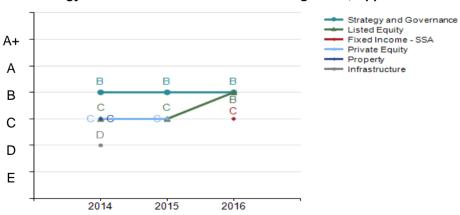
"Direct and Active Ownership" modules



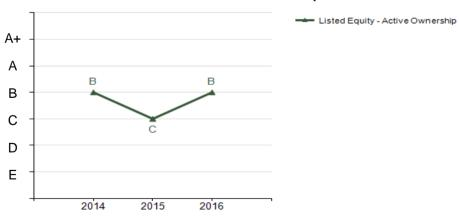
Average year-on-year trends

The average performance of other signatories across years

"Strategy & Governance" & "Indirect - Manager Sel., App. & Mon." modules



Direct and Active Ownership modules



ASSESSMENT BY MODULE

Strategy and Governance

INDICATOR SCORECARD

This module covers your organisation's overall approach to responsible investment, including governance, responsible investment policy, objectives and targets, the resources allocated to responsible investment and the approach to collaboration on responsible investment and public policy-related issues.

If your organisation did not respond to an applicable indicator, you will see a score of **** .

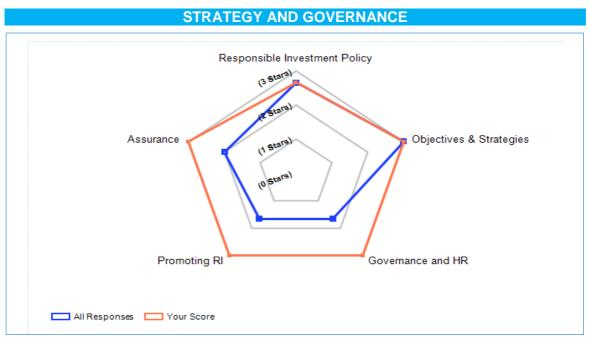
Module	STRATEGY AND GOVERNANCE
Total Score	29★ (out of a maximum 30★ from 10 ^{†††} indicators including the following additionally assessed indicators: SG 07a, SG 07b, SG 10)
Band	A+

SECTION	SECTION		MEDIAN	YOUR		
SECTION	NUMBER	TYPE	TOPIC	PEER SCORE (# peers)	SCORE	
	SG 01	CORE	RI Policy and coverage	*** (1061)	***	_
RI POLICY	SG 02	CORE	Publicly available RI policy or guidance documents	★★☆ (1061)	***	U
	SG 03	CORE	Conflicts of interest	★★★ (1061)	***	_
OBJECTIVES & STRATEGIES	SG 04	CORE	RI goals and objectives	★★★ (1061)	***	_
	SG 06	CORE	RI roles and responsibilities	★★★ (1061)	***	_
GOVERNANCE & HUMAN RESOURCES	SG 07a	ADDITIONAL	RI in performance management & rewards	*** (1061)	***	_
	SG 07b	ADDITIONAL	RI in personal development / training	★☆☆ (1061)	***	_
	SG 08	CORE	Collaborative organisations / initiatives	★★☆ (1061)	***	_
PROMOTING RI	SG 09	CORE	Promoting RI independently	★★★ (1061)	***	_
	SG 10	ADDITIONAL	Dialogue with public policy makers	☆☆☆ (1061)	***	
ASSURANCE OF RESPONSES	SG 18	ADDITIONAL	Internal / external review of responses	★★☆ (1061)	***	_

^{†††}The total number of indicators used to determine your score may be less than the full set of indicators above as the assessment methodology discards your lowest scoring additional assessed indicators.

SECTION SCORES

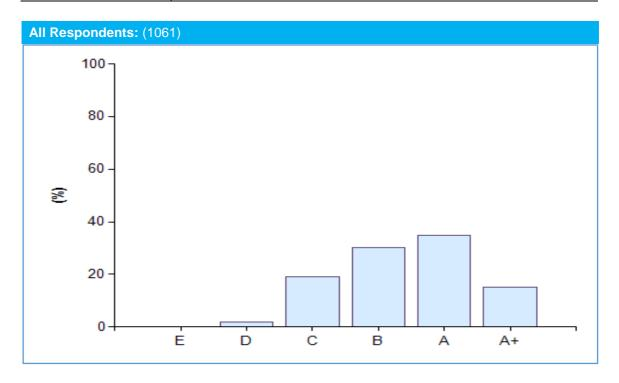
This chart summarises your scores across each section of the Strategy and Governance module against the average scores for other signatories reporting in this module.



COMPARISON WITH PEERS

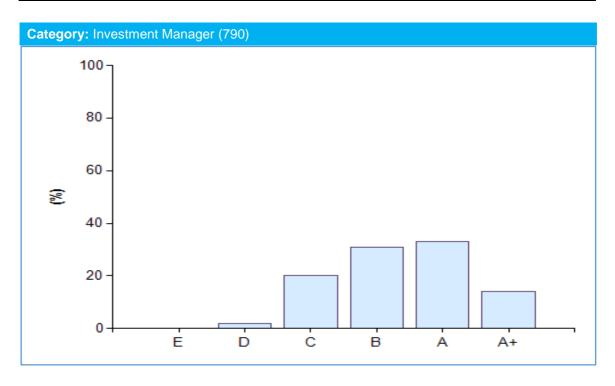
Your Strategy and Governance module score has been compared to relevant peer groups in a series of distribution charts below.

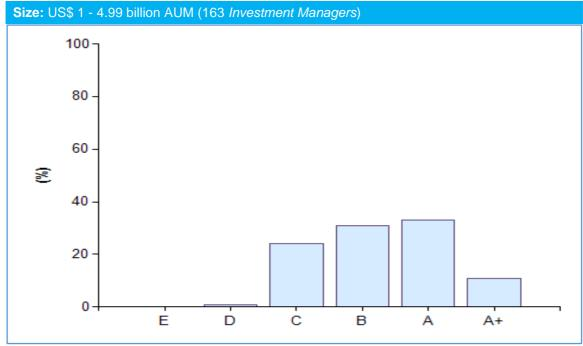
Module	STRATEGY AND GOVERNANCE
Band	A+



Your Strategy and Governance module score has been compared to relevant peer groups in a series of distribution charts below.

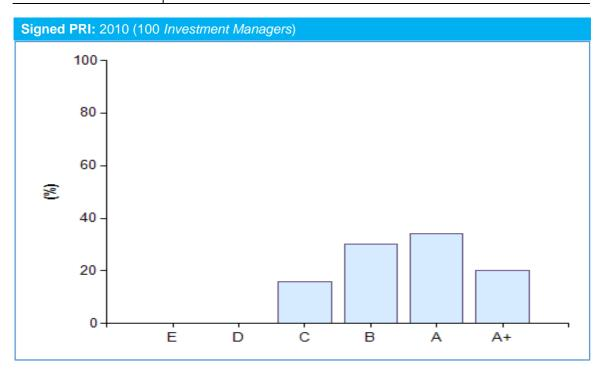
Module	STRATEGY AND GOVERNANCE
Band	A+

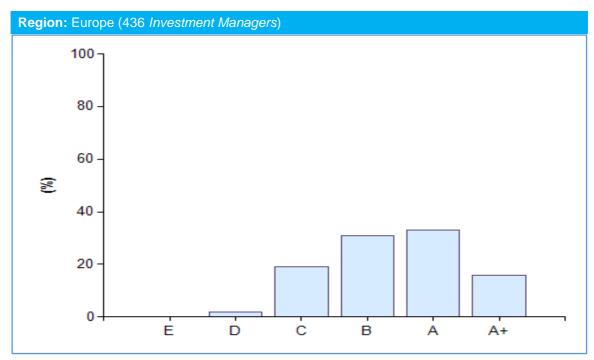




Your Strategy and Governance module score has been compared to relevant peer groups in a series of distribution charts below.

Module	STRATEGY AND GOVERNANCE
Band	A+





INDIRECT – LISTED EQUITY

INDICATOR SCORECARD

This module is designed for investors who outsource some or all of their investment activities to external investment managers and focuses primarily on the broad processes in place for selecting, appointing and monitoring external managers with regards to responsible investment.

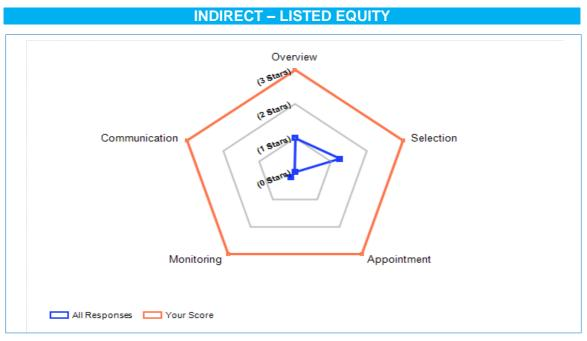
If your organisation did not respond to an applicable indicator, you will see a score of ****.

Module	INDIRECT – LISTED EQUITY
Total Score	24★ (out of a maximum 24★ from 8 indicators including the following additionally assessed indicators: SAM 05b, SAM 05c, SAM 05d)
Band	A+

CECTION	INDICATOR		MEDIAN	YOUR		
SECTION	NUMBER	TYPE	TOPIC	PEER SCORE (# peers)	SCORE	
OVERVIEW	SAM 01.3	CORE	Role of investment consultants	★☆☆ (159)	***	_
0.2	SAM 1.5	CORE	Role of fiduciary managers	☆☆☆ (92)	n/a	
	SAM 05a	CORE	Selection processes – General	*** (333)	***	_
SELECTION	SAM 05b	ADDITIONAL	Selection processes – ESG incorporation	★★☆ (333)	***	_
	SAM 05c	ADDITIONAL	Selection processes – Engagements	*** (164)	***	_
	SAM 05d	ADDITIONAL	Selection processes – (Proxy) voting	★★☆ (170)	***	_
APPOINTMENT	SAM 06	ADDITIONAL	Appointment considerations	★☆☆ (333)	***	
	SAM 07a	CORE	Monitoring processes – General	*** (333)	***	
	SAM 07b	ADDITIONAL	Monitoring processes – ESG incorporation	*** (333)	***	_
MONITORING	SAM 07c	ADDITIONAL	Monitoring processes – Engagements	★☆☆ (164)	***	
	SAM 07d	ADDITIONAL	Monitoring processes – (Proxy) voting	★☆☆ (170)	***	_
	SAM 08	CORE	Percentage of (proxy) votes cast	☆☆☆ (170)	***	
COMMUNICATION	SAM 14	CORE	Disclosure of RI considerations	★☆☆ (333)	***	_

SECTION SCORES

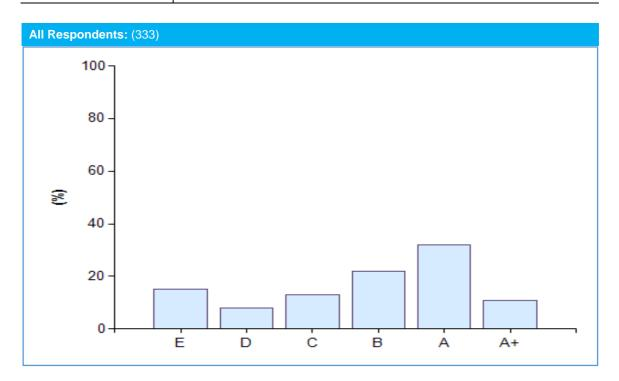
This chart summarises your scores across each section of the Indirect – Listed Equity module against the average scores for other signatories reporting in this module.



COMPARISON WITH PEERS

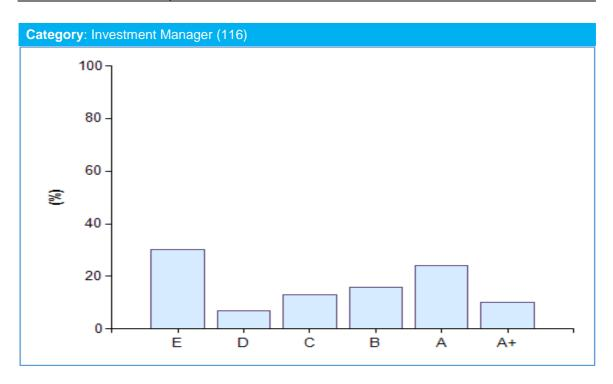
Your Indirect – Listed Equity module score has been compared to relevant peer groups in a series of distribution charts below.

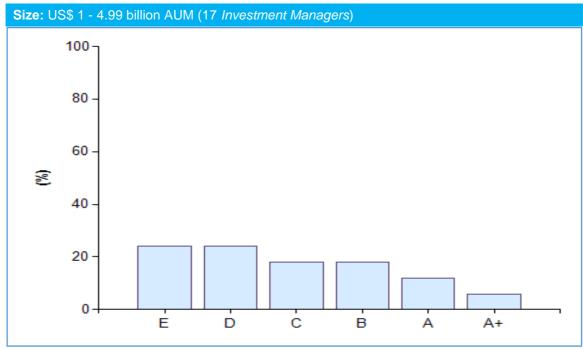
Module	INDIRECT – LISTED EQUITY
Band	A+



Your Indirect – Listed Equity module score has been compared to relevant peer groups in a series of distribution charts below.

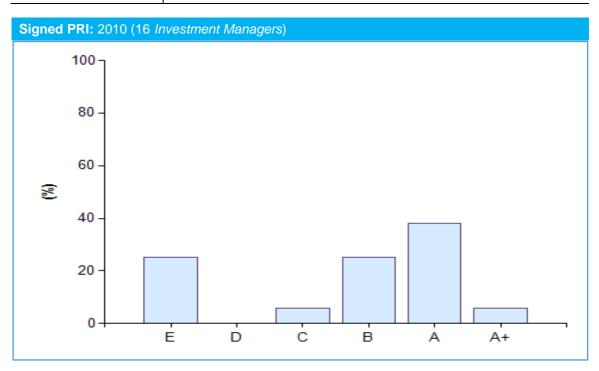
Module	INDIRECT – LISTED EQUITY
Band	A+

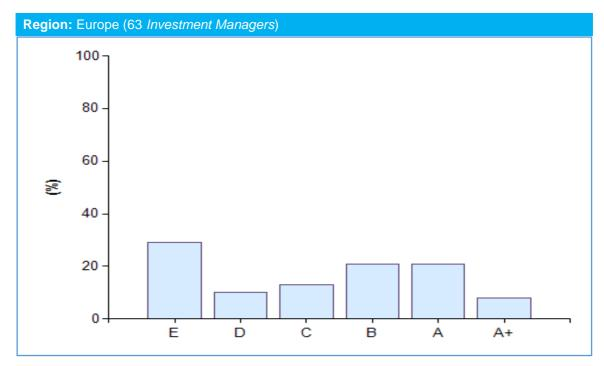




Your Indirect – Listed Equity module score has been compared to relevant peer groups in a series of distribution charts below.

Module	INDIRECT – LISTED EQUITY
Band	A+





INDIRECT – FIXED INCOME SSA

INDICATOR SCORECARD

This module is designed for investors who outsource some or all of their investment activities to external investment managers and focuses primarily on the broad processes in place for selecting, appointing and monitoring external managers with regards to responsible investment.

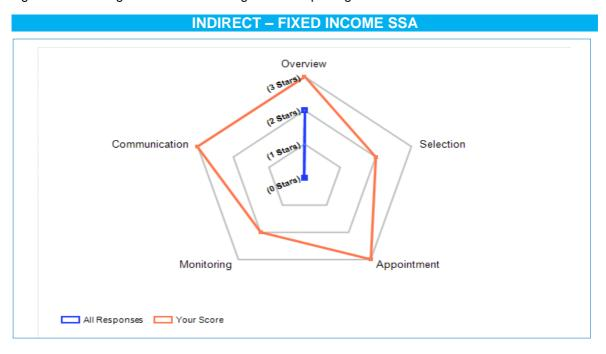
If your organisation did not respond to an applicable indicator, you will see a score of **** .

Module	INDIRECT – FIXED INCOME SSA
Total Score	18★ (out of a maximum 18★ from 6 indicators including the following additionally assessed indicators: SAM 05b, SAM 06)
Band	A+

SECTION	INDICATOR			MEDIAN	YOUR	
SECTION	NUMBER	TYPE	TOPIC	PEER SCORE (# peers)	SCORE	
OVERVIEW	SAM 01.3	CORE	Role of investment consultants	☆☆☆ (167)	***	_
0.2	SAM 1.5	CORE	Role of fiduciary managers	☆☆☆ (146)	n/a	
	SAM 05a	CORE	Selection processes – General	☆☆☆ (258)	***	
SELECTION	SAM 05b	ADDITIONAL	Selection processes – ESG incorporation	☆☆☆ (258)	***	_
	SAM 05c	ADDITIONAL	Selection processes – Engagements	☆☆☆ (258)	***	—
APPOINTMENT	SAM 06	ADDITIONAL	Appointment considerations	☆☆☆ (258)	***	
	SAM 07a	CORE	Monitoring processes – General	☆☆☆ (258)	***	
MONITORING	SAM 07b	ADDITIONAL	Monitoring processes – ESG incorporation	☆☆☆ (258)	***	_
	SAM 07c	ADDITIONAL	Monitoring processes – Engagements	☆☆☆ (258)	***	
COMMUNICATION	SAM 14	CORE	Disclosure of RI considerations	☆☆☆ (258)	***	

SECTION SCORES

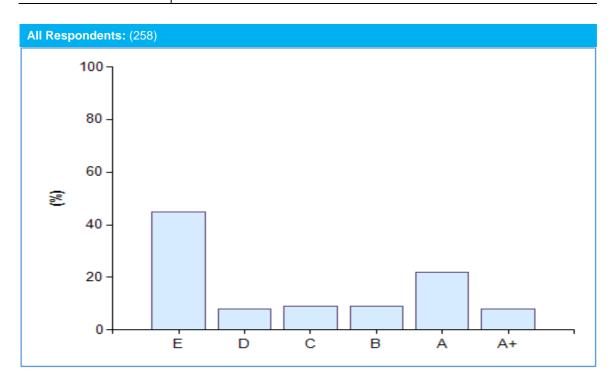
This chart summarises your scores across each section of the Indirect – Fixed Income SSA module against the average scores for other signatories reporting in this module.



COMPARISON WITH PEERS

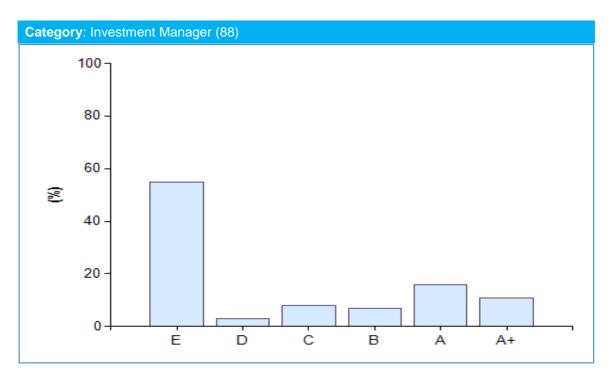
Your Indirect – Fixed Income SSA module score has been compared to relevant peer groups in a series of distribution charts below.

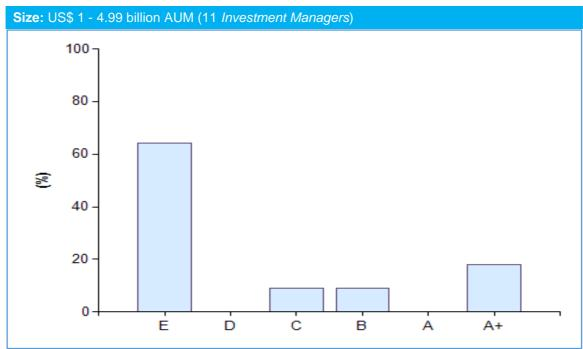
Module	INDIRECT – FIXED INCOME SSA
Band	A+



Your Indirect – Fixed Income SSA module score has been compared to relevant peer groups in a series of distribution charts below.

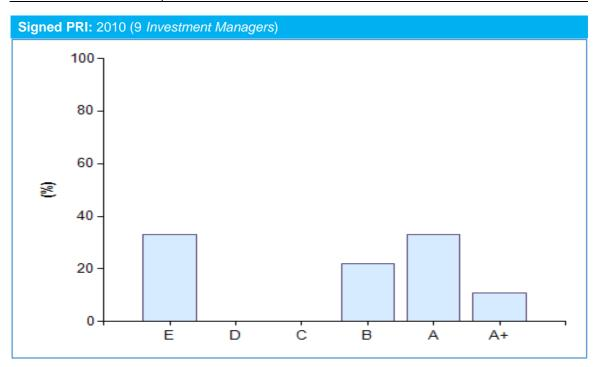
Module	INDIRECT – FIXED INCOME SSA
Band	A+

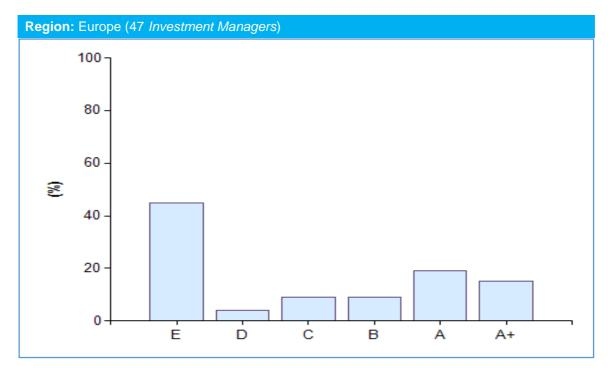




Your Indirect – Fixed Income SSA module score has been compared to relevant peer groups in a series of distribution charts below.

Module	INDIRECT – FIXED INCOME SSA
Band	A+





DIRECT – LISTED EQUITY – ACTIVE OWNERSHIP

MODULE OVERVIEW

The table below provides an overview of your Listed Equity Active Ownership Band. This is based on your score for engagement and (proxy) voting.

If applicable, you will see a separate score for engagements run internally, collaboratively and through service providers. Your engagement score is based on your main engagement approach, calculated using your reported information in indicator LEA 11. Your main approach is based on the combination of the quantity and comprehensiveness of engagements and your role/involvement. The Engagement score is not dependent on how you conduct your engagements and the top score can be achieved regardless of who conducts the engagements. For more information please see the assessment methodology and detailed methodology.

The scores for each applicable engagement approach are presented in more detail in the following pages.

Active Ownership Band	A
Engagement Band	A+
Score based on:	Individual
Individual Engagement Band	A+
Collaborative Engagement Band	A
Service Provider Engagement Band	NA
(Proxy) Voting Band	С

DIRECT – LISTED EQUITY – INDIVIDUAL ENGAGEMENTS

INDICATOR SCORECARD

This section looks at how your organisation carries out engagements individually through internal staff.

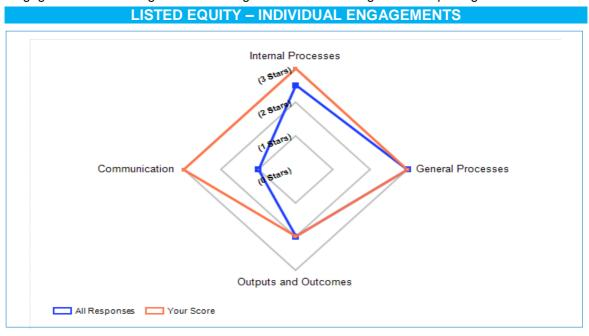
If your organisation did not respond to an applicable indicator, you will see a score of $\star\star\star\star$.

Section	LISTED EQUITY - ENGAGEMENTS
Type Of Engagement	INDIVIDUAL/INTERNAL STAFF ENGAGEMENTS
Total Score	27★ (out of a maximum 27★ from 9 indicators including the following additionally assessed indicators: LEA 09, LEA 12, LEA 13)
Band	A+

		INDICATO)R	MEDIAN	YOUR	
SECTION	NUMBER	TYPE	TOPIC	PEER SCORE (# peers)	SCORE	
OVERVIEW	LEA 01	CORE	Engagement policy and coverage	★★ ☆ (552)	***	_
INTERNAL PROCESSES	LEA 03	CORE	Process for identifying and prioritising engagement activities	★★★ (552)	***	
	LEA 04	CORE	Objectives for engagement activities	★★☆ (552)	***	
GENERAL PROCESSES	LEA 09	ADDITIONAL	Share insights from engagements	★★ ☆ (552)	***	
	LEA 11a	CORE	Number of	★★★ (552)	***	
	LEA 11b	ADDITIONAL	companies engaged with, intensity of engagement and	☆☆☆ (552)	***	•
OUTPUTS AND OUTCOMES	LEA 11c	ADDITIONAL	involvement	☆☆☆ (552)	***	•
	LEA 12	ADDITIONAL	Engagement methods	★★☆ (552)	***	
	LEA 13	ADDITIONAL	Engagements on E, S and/or G issues	★★★ (552)	***	
COMMUNICATION	LEA 16a	CORE	Disclosure of approach to public	☆☆☆ (552)	***	•
COMMONIOATION	LEA 16b	CORE	Disclosure of approach to clients/beneficiaries	★☆☆ (552)	***	

SECTION SCORES

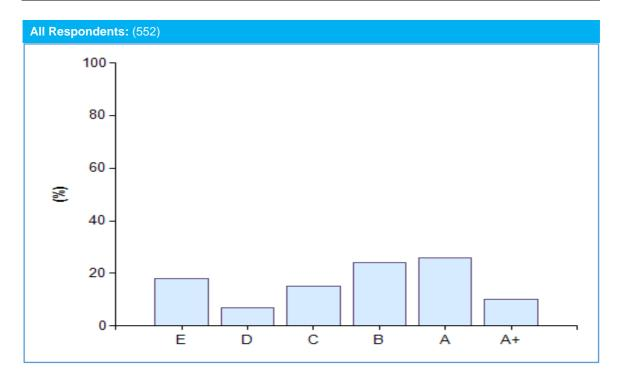
This chart summarises your scores across each section of the Listed Equity – Individual Engagements module against the average scores for other signatories reporting in this module.



COMPARISON WITH PEERS

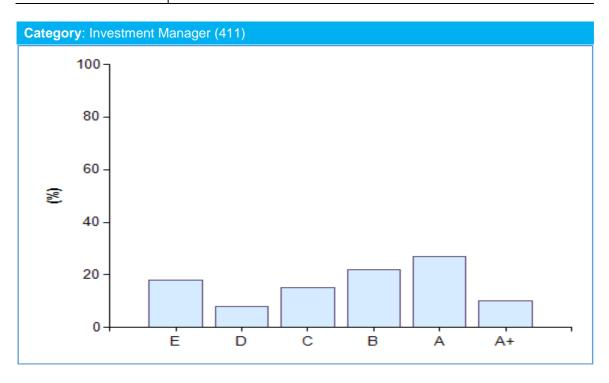
Your Direct – Listed Equity – Individual Engagements module score has been compared to relevant peer groups in a series of distribution charts below.

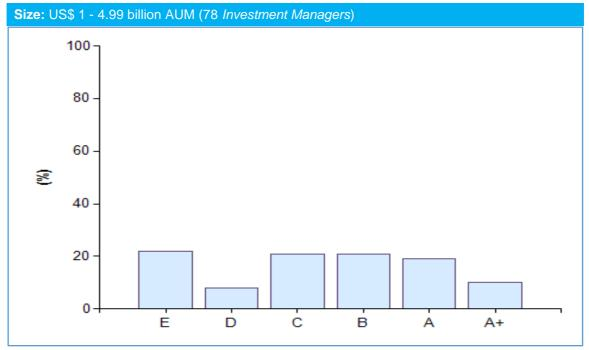
Section	LISTED EQUITY – INDIVIDUAL ENGAGEMENTS
Band	A+



Your Direct – Listed Equity – Individual Engagements module score has been compared to relevant peer groups in a series of distribution charts below.

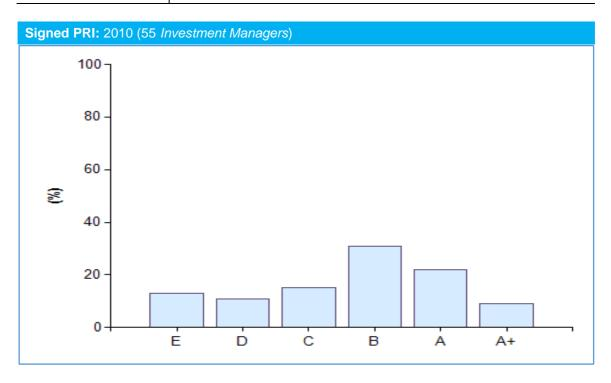
Section	LISTED EQUITY – INDIVIDUAL ENGAGEMENTS
Band	A+

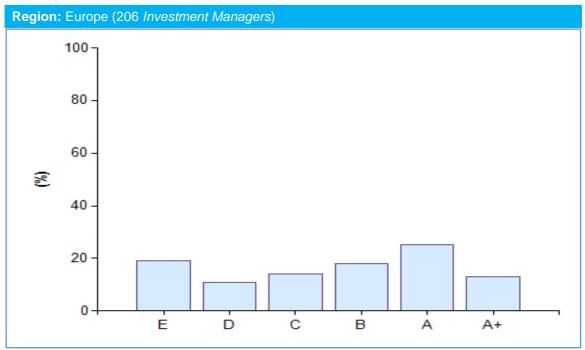




Your Direct – Listed Equity – Individual Engagements module score has been compared to relevant peer groups in a series of distribution charts below.

Section	LISTED EQUITY – INDIVIDUAL ENGAGEMENTS
Band	A+





DIRECT – LISTED EQUITY – COLLABORATIVE ENGAGEMENTS

INDICATOR SCORECARD

This section looks at how your organisation carries out engagements via collaborations.

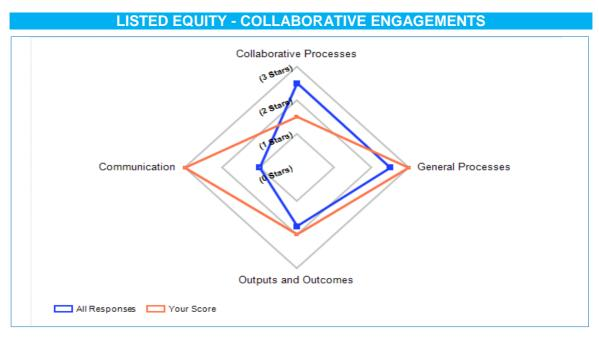
If your organisation did not respond to an applicable indicator, you will see a score of $\star\star\star\star$.

Section	LISTED EQUITY - COLLABORATIVE ENGAGEMENTS	
Type Of Engagement	COLLABORATIVE ENGAGEMENTS	
Total Score 24★ (out of a maximum 27★ from 9 indicators including the following additionally assessed indicators: LEA 09, LEA 12, LEA 13)		
Band	A	

SECTION	INDICATOR			MEDIAN	YOUR	
SECTION	NUMBER	TYPE	TOPIC	PEER SCORE (# peers)	SCORE	
OVERVIEW	LEA 01	CORE	Engagement policy and coverage	★★☆ (469)	***	
COLLABORATIVE PROCESSES	LEA 05	CORE	Process for identifying and prioritising engagement activities	☆☆☆ (469)	***	•
	LEA 06	CORE	Objectives for engagement activities	★★☆ (469)	***	
GENERAL PROCESSES	LEA 09	ADDITIONAL	Share insights from engagements	★★☆ (469)	***	_
	LEA 11a	CORE	Number of companies engaged with, intensity of engagement and	★★★ (469)	***	_
	LEA 11b	ADDITIONAL		☆☆☆ (469)	***	U
OUTPUTS AND OUTCOMES	LEA 11c	ADDITIONAL	involvement	☆☆☆ (469)	***	•
	LEA 12	ADDITIONAL	Engagement methods	★★☆ (469)	***	_
	LEA 13	ADDITIONAL	Engagements on E, S and/or G issues	★☆☆ (469)	***	1
COMMUNICATION	LEA 16a	CORE	Disclosure of approach to public	☆☆☆ (469)	***	1
	LEA 16b	CORE	Disclosure of approach to clients/beneficiaries	★★☆ (469)	***	•

SECTION SCORES

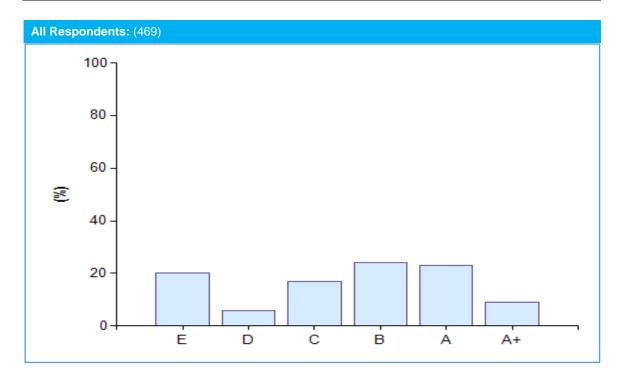
This chart summarises your scores across each section of the Listed Equity – Collaborative Engagements module against the average scores for other signatories reporting in this module.



COMPARISON WITH PEERS

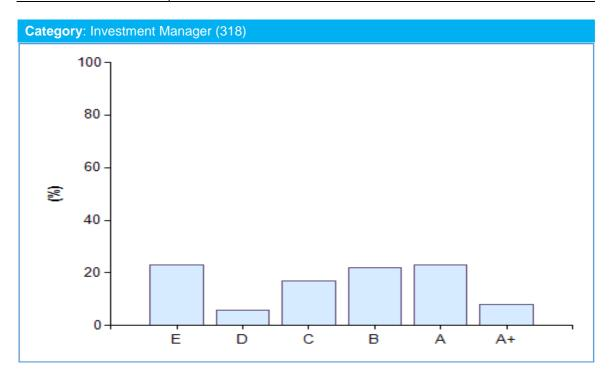
Your Direct – Listed Equity – Collaborative Engagements module score has been compared to relevant peer groups in a series of distribution charts below.

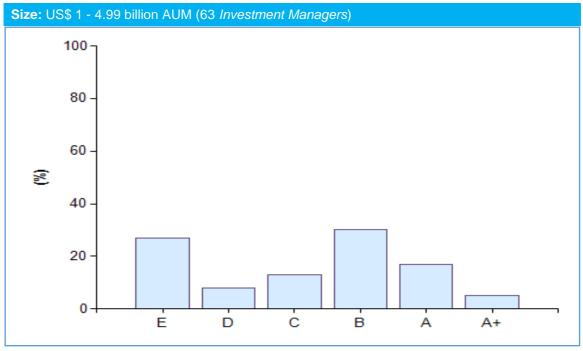
Section	LISTED EQUITY - COLLABORATIVE ENGAGEMENTS
Band	A



Your Direct – Listed Equity – Collaborative Engagements module score has been compared to relevant peer groups in a series of distribution charts below.

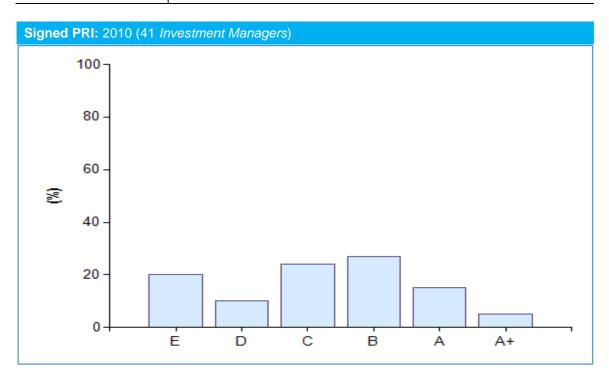
Section	LISTED EQUITY – COLLABORATIVE ENGAGEMENTS
Band	A

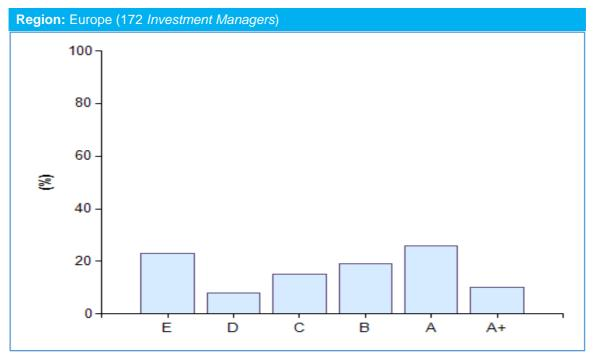




Your Direct – Listed Equity – Collaborative Engagements module score has been compared to relevant peer groups in a series of distribution charts below.

Section	LISTED EQUITY - COLLABORATIVE ENGAGEMENTS
Band	A





DIRECT – LISTED EQUITY – (PROXY) VOTING

INDICATOR SCORECARD

This section looks at how your organisation conducts (proxy) voting and shareholder resolutions decided upon by you or on your behalf by service providers in relation to your listed equity holdings.

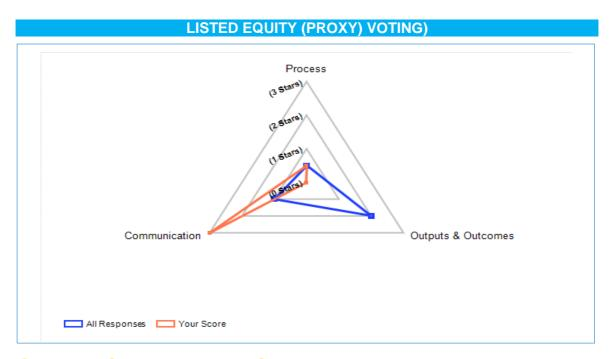
If your organisation did not respond to an applicable indicator, you will see a score of ****.

Section	(PROXY) VOTING & SHAREHOLDER RESOLUTIONS	
Total Score	7★ (out of a maximum 15★ from 5 indicators including the following additionally assessed indicators: No Additional Indicators)	
Band	C	

SECTION	INDICATOR			MEDIAN	YOUR	
SECTION	NUMBER	TYPE	TOPIC	PEER SCORE (# peers)	SCORE	
	LEA 21	ADDITIONAL	Securities lending programme	☆☆☆ (353)	**	
PROCESS	LEA 22	CORE	Informing companies of the rationale of abstaining/voting against management	★☆☆ (603)	**	
OUTPUTS & OUTCOMES	LEA 23	CORE	Percentage of votes cast	★★★ (616)	谷谷谷	6
COMMUNICATION	LEA 27a	CORE	Disclosure of approach to public	★☆☆ (616)	***	
	LEA 27b	CORE	Disclosure of approach to clients/beneficiaries	★★☆ (616)	***	

SECTION SCORES

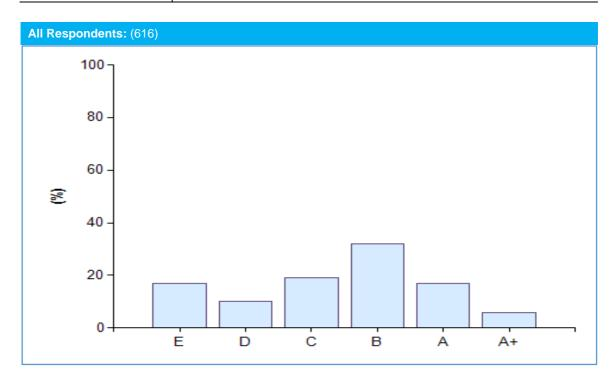
This chart summarises your scores across each section of the Listed Equity – (Proxy) Voting module against the average scores for other signatories reporting in this module.



COMPARISON WITH PEERS

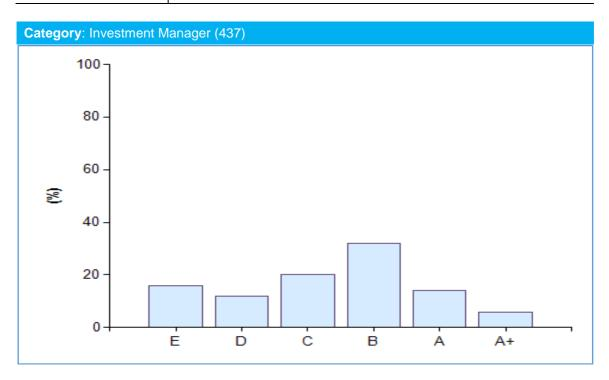
Your Direct Listed Equity – (Proxy) Voting module score has been compared to relevant peer groups in a series of distribution charts below.

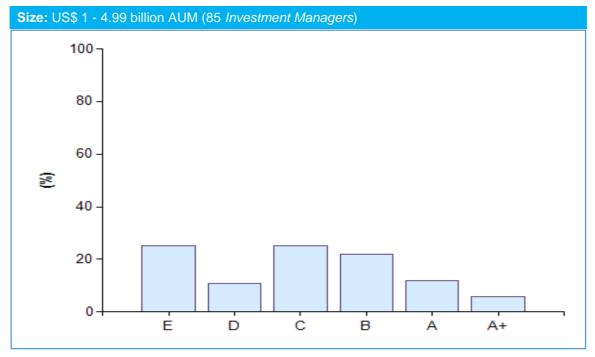
Module	(PROXY) VOTING & SHAREHOLDER RESOLUTIONS
Band	C



Your Direct Listed Equity – (Proxy) Voting module score has been compared to relevant peer groups in a series of distribution charts below.

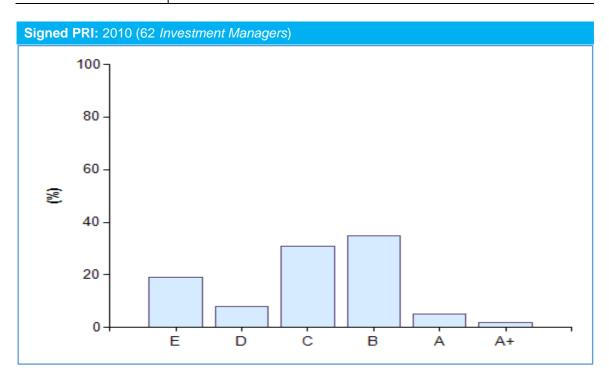
Module	(PROXY) VOTING & SHAREHOLDER RESOLUTIONS
Band	C

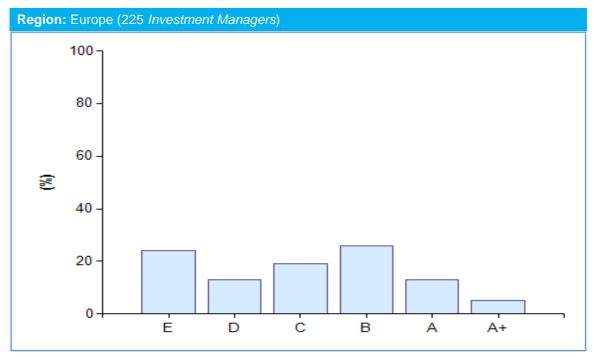




Your Direct Listed Equity – (Proxy) Voting module score has been compared to relevant peer groups in a series of distribution charts below.

Module	(PROXY) VOTING & SHAREHOLDER RESOLUTIONS
Band	C





FURTHER READING / RESOURCES PRI REPORTING FRAMEWORK 2016

Strategy a	Strategy and Governance Module		
SG 02	It is considered good practice to make policies or guidance documents covering your approach to responsible investment publicly available.		
Indirect -	FISSA Module		
SAM 05	PRI scores signatories on t	he number of selections made.	
SAM 07	PRI scores signatories on t	he number of selections made.	
Listed Eq	uities – Individual Eng	agements Module	
LEA 11	It is considered good practi organisation participates in	ce to track the number of engagements the .	
Listed Eq	uities – Collaborative E	Engagements Module	
LEA 05	It is considered good practice for investors to have a formal process for identifying and prioritising collaborative engagements. You may find the 'PRI Introductory Guide to Collaborative Engagement' useful.		
LEA 11	It is considered good practice to track the number of engagements the organisation participates in.		
Listed Equities – Active Ownership (Proxy) Voting Module			
LEA 21	The PRI scores signatories based on whether they are using their Securities Lending Program responsibly. Please note: signatories are not penalised for not having a Securities Lending Program.		
LEA 22	Informing companies of the rationale for any votes against management is considered good practice.		
LEA 23	LEA 23 It is considered good practice to track votes when you and/or your service provider casts votes for your organisation.		
GET SUP	PORT	FURTHER INFORMATION	
To enquire about a one-on-one session with the PRI team, please click here.		For further asset class specific information and resources, please click here.	

INFORMATION

GLOSSARY:

Not Applicable/NA: Generally means a module is not applicable to you as you have 0% assets allocated to that asset class. For the incorporation modules and active ownership module this could mean that you have a purely passive/thematic approach or vote/engage solely through external managers.

Not Reported/NR: Generally means you hold <10% in that asset class and have chosen not to report on it. In the case of the infrastructure module you may have >10% AUM but chose not to report.

PEERING CATEGORIES

The table below explains the breakdown for each category.

Peering Category	Asset Owner	Investment Manager
All Respondents	This includes all applicable signatories for that module. Including asset owners and investment managers.	
Category	This includes all asset owner signatories	This includes all investment manager signatories.
Size	This includes all asset owners in your applicable PRI fee band.	This includes all investment managers in your applicable PRI fee band.
Signed PRI	This includes all asset owner and investment managers in your signature year.	This includes all investment managers in your signature year.
Region	This includes all asset owner and investment managers in your region.	This includes all investment managers in your region.

FREQUENTLY ASKED QUESTIONS

Is the Assessment Report made publicly available?

No. The assessment report is confidential and is only shared with the signatory.

However, Signatories are free to disclose their assessment reports as long as they follow the guidance at the beginning of this report. .

Why have I scored an E band?

The E band is awarded to signatories not doing any RI activities in an asset class even where the holding in that asset class falls below the 10% threshold.

For further information on this please see the Assessment Way Forward document and the assessment methodology on our website.